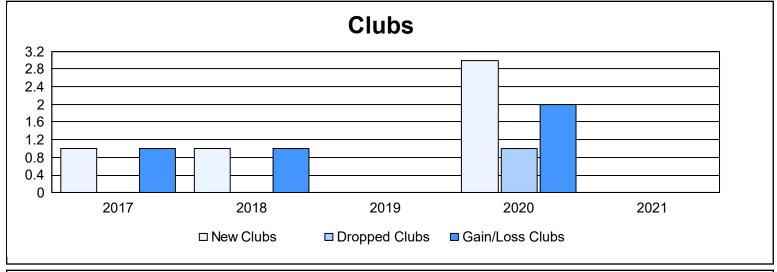
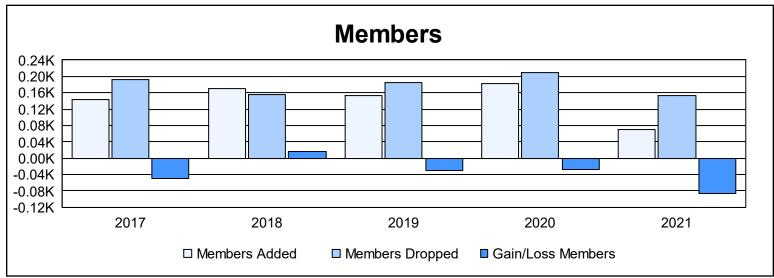
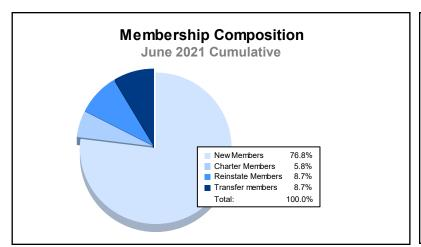
District 108IB3 As of June 2021 Cumulative

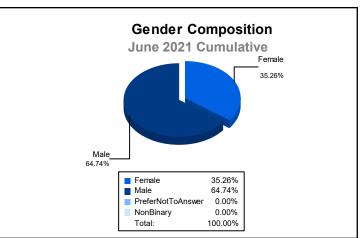
Year	New Clubs	Dropped Clubs	Gain/ Loss Clubs	New Members	Charter Members	Reinstate Members	Transfer Members	Total Member Added	Total Members Dropped	Gain/ Loss Members
2016-2017	1	Ö	1	110	27	2	4	143	192	-49
2017-2018	1	0	1	139	23	6	3	171	155	16
2018-2019	0	0	0	150	0	1	3	154	184	-30
2019-2020	3	1	2	92	68	8	15	183	210	-27
2020-2021	0	0	0	53	4	6	6	69	154	-85
Average	1	0	1	109	24	5	6	144	179	-35





MBR0065 Page 1 of 2 5/10/2022 2:53:29AM





MBR0065 Page 2 of 2 5/10/2022 2:53:29AM